
# 0/1-10V

# 0/1-10V Constant Current LED Driver

- Dimming interface: O-10V, 1-10V, 10V PWM, Resistor
- Universal AC input / Full range
- Flicker Free
- 1 channel constant current output, configurable current via DIP switch
- Synchronize on multiple number of LED drivers
- Over-heat / Over-load / Short circuit protection, recover automatically
- Full protective plastic case
- Suitable for indoor LED lighting application
- 5 Year, 50,000hr warranty

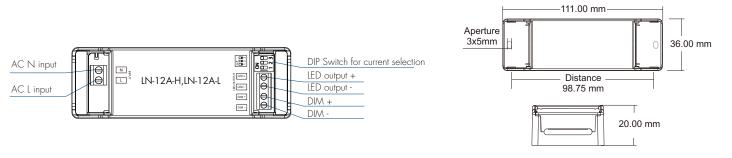




### **Applications**

- Suitable for downlight, spotlight and decorative applications.
- Office / Commercial / Domestic Lighting, Hotels, Classrooms, Warehouse, Health care, Retail and Display.
- Use for retrofit upgrades & new luminaire designs.

#### Mechanical Structures and Installations



## **Technical Parameters**

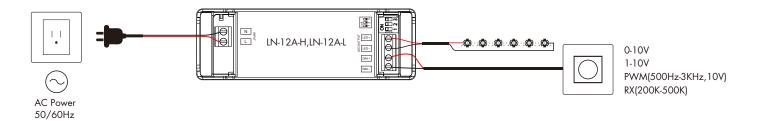
Model		LN-12A-H	LN-12A-L			
Output	Output Voltage	3-24VDC	9-45VDC			
	Max Output Voltage	33VDC	48VDC			
	Output Current	350-700mA	100-450mA			
	Output Power	Max. 12W				
	Dimming Range	0~100%, dimming depth:0.01%				
	PWM Frequency	4000Hz				
	Current Accuracy	±5%				
	Ripple & Noise	< 100mV				
	Input Voltage Range	100~240VAC				
	Frequency Range	50/60Hz				
	Efficiency	>79%/230VAC	>80%/230VAC			
Input	Alternating Current	0.3A/115VAC, 0.15A/230VAC	<u> </u>			
трог	Anti Surge	L-N:1KV				
	Inrush Current	Cold start 27A at 230VAC				
	Leakage Current	< 0.5mA/230VAC				
	Standby Power	< 1W				
	Over Load Power	Hiccup,recovers automatically after fault condi				
Protection	Short Circuit	Hiccup, recovers automatically after fault condition is removed				
	Over Temperature	Current decrease when PCB temp>100°C, rec	covers automatically affer fault condition is removed			
	Woking Temperature	-20°C~50°C				
	T-case Max	80°C				
	Working Humidity	20%~90%RH, non-condensing				
Environment	Storage Temp/Humidity	-40°C~80°C, 10%~95%RH				
	Temperature Coefficient	±0.03%/°C (0-50%)				
	Vibration Resistance	10-500Hz, 2G, 6min/cycle, X,Y,Z axes/2min	n			
	IP Rating	IP20				
Safety&EMC	Security Specifications	IEC/EN61347-1, IEC/EN61347-2-13				
	Withstand Voltage	I/P-O/P: 3750VAC				
	Insulation Resistance	I/P-O/P: 100MΩ/500VDC/25°C/70%RH				
	EMC Emission	EN61000-3-2 Class C, IEC61000-3-2				
	EMC Immunity	EN61000-4-2.3.4.5.6.8.11, EN61347				
	Certications	CE				

User Manual Ver 1.0.4



Model	1 2 3								
LN-12A-H	Output Voltage	3-24V	3-24V	3-24V	3-24V	3-22V	3-20V	3-18V	3-1 <i>7</i> V
	Output Current	350mA	400mA	450mA	500mA	550mA	600mA	650mA	700mA
LN-12A-L	Output Voltage	9-45V	9-45V	9-45V	9-45V	9-40V	9-34V	9-30V	9-26V
	Output Current	100mA	150mA	200mA	250mA	300mA	350mA	400mA	450mA

## Wiring Diagram



- The 0/1-10V input is operable via commercially available simple rotary wall switchs designed for 0/1-10V dimming equipment or from decicated system central dimming controllers.
- Compliant with 0-10V, 1-10V, 10V PVVM, RX(4 in 1).
- We recommend the number of LED drivers connected to 0/1-10V dimmer does not exceed 50 pieces, The maximum length of the wires from dimmer to LED driver should be no more than 50 meters.

## Dimming Curve



