SPI

SPI Signal Extension Transmitter / Receiver

SPI signal extension transmitter (SA-T) converts SPI (TTL) signal input to differential signal output.

SPI signal extension receiver (SA-R) converts differential signal inputs to SPI (TTL) signal outputs.

Use with SPI controller to extend SPI signal transmission, distance up to $120\ metres$.



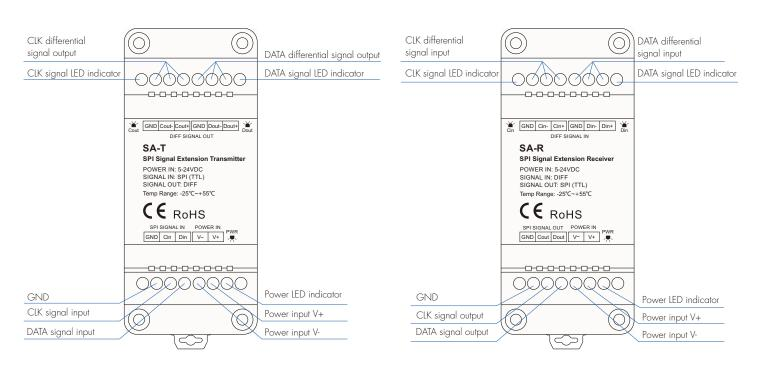


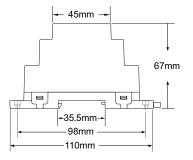
C€ RoHS

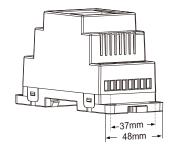
Technical Parameters

Input and Output		Environment		Safety and EMC	
Input voltage	5-24VDC	Operation temperature	Ta: -25°C ~ +55°C		EN IEC 55015
Input signal	SA-T: SPI/TTL (DATA+CLK) SA-R: Two differential signal	IP rating	IP20	EMC standard	EN IEC 61547
Output signal	SA-T: Two differential signal SA-R: SPI/TTL (DATA+CLK)	Package		——— Safety standard	EN 61347-1/-2 EN 62493
Warranty and Protection		Size	L120 x W78 x H55mm		
Warranty	5 years	Gross weight	0.125kg	Certification	CE RoHS
Protection	Reverse Polarity				

Mechanical Structures and Installations

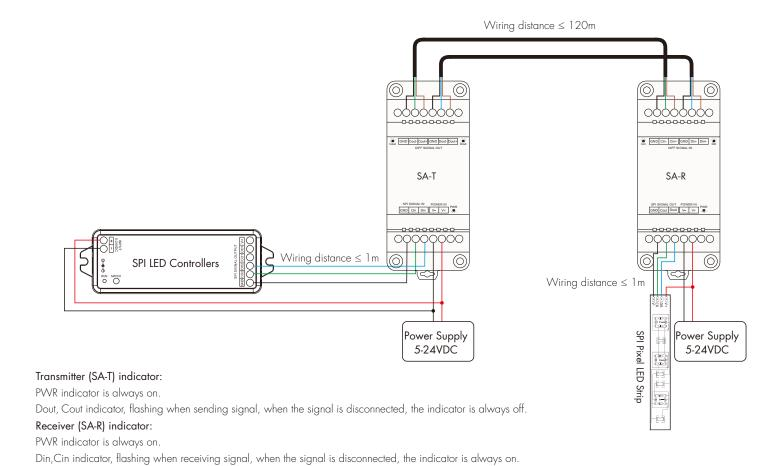








DIN Rail Mounting Size: TS-35/7.5 or TS-35/15



Note:

- SA-T/SA-R supports 2 sets of differential signals transmission.
 If the SPI LED pixel strip is in single-wire control mode, only one set of differential ports need to be connected.
- 2. The signal lines (DATA, CLK) should be installed at a distance of ≥15cm from strong electrical power (100-240VAC) lines to avoid the creation of magnetic fields that may interfere with the transmission of signals.
- 3. Signal transmission distance and the use of wire and environment related, if the use of complex environment and interference, recommended the use of shielded twisted pair cable or super category 5 cable, can effectively reduce electromagnetic interference, to ensure the stability of signal transmission.

User Manual Ver 1.0.0 Page 2