RF RGB+CCT

Waterproof RF 2-Button RGB+CCT LED Controller

- RF RGB+CCT LED controller with 5 channel constant voltage output.
- IP67 rating, internal gluing, suitable for outdoor and damp environment.
- 2-button operation, support on/off light, adjust brightness, color temperature, color, dynamic mode and dynamic speed.
- Built-in 10 dynamic modes, including jump and fade.
- 4096 levels dimming smoothly without any flash.
- Match with RF 2.4G single or multi-zone RGB+CCT remote controller optional.

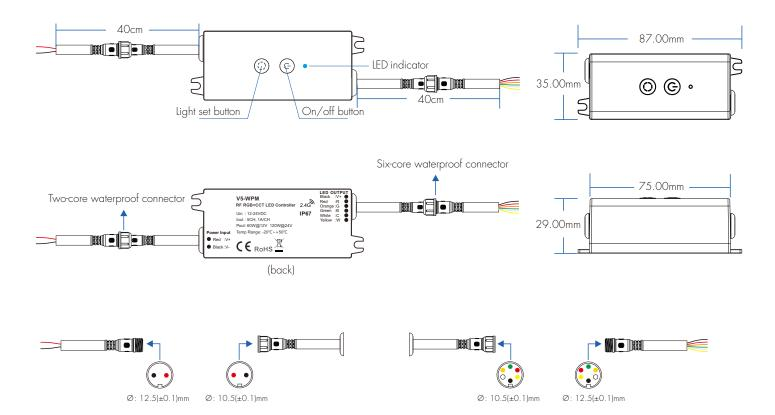


CE RoHS

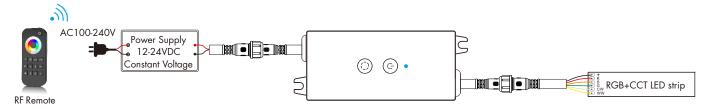
Technical Parameters

Input and Output		Dimming data		Safety and EMC	
Input voltage	12-24VDC	Input signal	2-button + RF 2.4GHz	Safety standard	EN 61347-1/-2
Output voltage	12-24VDC	Control distance	30m(Barrier-free space)	EMC standard EN IEC 55015/EN IEC 6154.	
Output current	5CH, 1A/CH	Dimming gray scale	4096 (2^12) levels		ETSI EN 301 489-1/-3
Output power	60VV@12V 120VV@24V	Dimming range	1 -100%	Radio Equipment	ETSI EN 300 440
Output type	Constant Voltage	Dimming curve	Logarithmic	Certification	CE RoHs
		PWM Frequency	2000Hz	Environment	
Warranty and Protection		Package		Operation temperature	Ta: -20 °C ~ +50 °C
Warranty	5 years	Size	L112xW80xH45mm	Case temperature (Max.)	Tc: +85°C
Protection	Reverse polarity	Gross weight	0.130kg	IP rating	IP67

Mechanical Structures and Installations



NOTE: When installing, align the insert and tighten the nut.



Button Function



Short press: Turn on/off the light.

Long press (1-6s): Continuous brightness adjustment, dimming range 1-100%.



Short press: Enter static mode, and switch 7 static colors (red - orange - yellow - green - cyan - blue - purple) and 3 static color temperatures (warm white - neutral white - cool white).

Double click: Enter dynamic mode and switch 4 dynamic modes (6 color jump, 6 color fade, color temperature jump, color temperature fade).

The color temperature jumps in the order of warm white - neutral white - cool white.

Long press: In static color mode, long press for 1-ós, adjust the color saturation continuously, i.e., the current static color to white gradient transition.

In static color temperature mode, long press for 1-6s to adjust color temperature continuously. In dynamic color mode, long press for 2s to sequentially switch 5 levels of dynamic change speed,

and the LED indicator blinks 1 time for every level of switching.

Match With RF Remote Controller

There are two ways to match/delete:

Use Match key

Match:

Press and hold and button 2s, the LED indicator blinks slowly, immediately press on/off key (single zone remote) or zone key (multiple zone remote) of the remote.

The LED indicator stop blinks means match is successful.

Delete:

Press and hold (and (button 5s,

The LED indicator fast flash 5 times means all matched remotes were deleted.

Use Power Restart

Match:

Switch off the power of the controller, then switch on power, repeat again. Immediately short press on/off key (single zone remote) or zone key (multiple zone remote) 3 times on the remote. The light blinks 3 times means match is successful

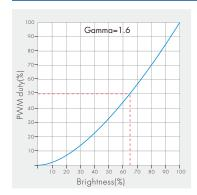
Delete:

Switch off the power of the controller, then switch on power, repeat again. Immediately short press on/off key (single zone remote) or zone key (multiple zone remote) 5 times on the remote. The light blinks 5 times means all matched remotes were deleted..

Dynamic Change Mode (called up by RF remote control)

No.	Name	No.	Name
1	RGB jump	6	RGB fade in and out
2	RGB smooth	7	Red fade in and out
3	6 color jump	8	Green fade in and out
4	6 color smooth	9	Blue fade in and out
5	Color temperature smooth	10	White fade in and out

Dimming Curve



Safety Information

- 1. Do not install with electricity.
- 2. Please use it within the working temperature range of -20 $_{\odot}$ ~+50 $_{\odot}$ to ensure the stable performance of the product.
- 3. Avoid prolonged immersion in water.
- 4. Avoid using it in large metal areas or areas with strong electromagnetic waves, otherwise the remote control distance will be affected

2024.12